

Driveway project

# Case Study: Stabilizing a Residential Driveway in Tennessee Mountains with BaseCore HD 3" Geocell

## I. Executive Summary

# **Introduction to the Project**

A homeowner in the mountainous region of Tennessee faced ongoing issues with driveway washouts and mud, causing significant inconvenience and maintenance costs. To address these problems, the homeowner installed a 9 x 400 feet driveway using BaseCore HD 3" geocell, which provided a durable and stable solution. This case study documents the project's background, implementation, and outcomes, showcasing the effectiveness of BaseCore HD 3" geocell in residential applications.



## **Purpose of the Case Study**

This case study aims to illustrate the process and benefits of using BaseCore HD 3" geocell to stabilize a residential driveway in challenging mountainous terrain. The study provides insights into the project's design, installation, and results, offering valuable information for similar residential projects.

# II. Project Background

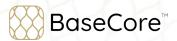
### **Site Description**

The project site is located in the mountainous region of Tennessee, characterized by steep slopes, loose soils, and frequent rainfall. These conditions contributed to regular driveway washouts and mud accumulation, making the driveway nearly impassable during wet weather.

- Geographical Location: Mountainous region of Tennessee
- Environmental Conditions: Steep slopes, loose soils, high rainfall

## **Project Objectives**

The primary objectives of the residential driveway project were to:



- Prevent Washouts and Mud: Stabilize the driveway to withstand heavy rains and prevent soil erosion and mud accumulation.
- 2. **Enhance Durability:** Create a long-lasting driveway that requires minimal maintenance.
- 3. **Cost-Effective Solution:** Implement a solution that is economical both in terms of initial installation and long-term upkeep.

# III. Challenges and Requirements

## **Environmental and Structural Challenges**

The driveway project faced several challenges due to the site's environmental and structural conditions:

- Frequent Washouts: Heavy rains frequently washed out the existing driveway, making it difficult to maintain and navigate.
- 2. **Mud Accumulation:** Loose soils and poor drainage led to significant mud accumulation, further complicating access to the property.
- 3. **Steep Slopes:** The mountainous terrain posed challenges for creating a stable and durable driveway surface.



### **Project Requirements**

To address these challenges, the project had specific requirements:

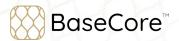
- 1. **Effective Soil Stabilization:** A solution that could stabilize the loose soils and prevent erosion.
- 2. **Durability and Low Maintenance:** A driveway surface that could withstand the harsh environmental conditions and require minimal maintenance.
- 3. **Cost-Effectiveness:** An economical solution, considering both installation and long-term maintenance costs.

## IV. Solution: BaseCore HD 3" Geocell

## Introduction to BaseCore HD 3" Geocell

BaseCore HD 3" geocell is an advanced geotechnical product designed to stabilize soils and improve load-bearing capacity. The geocell forms a honeycomb-like structure that confines soil and aggregate, distributing loads evenly and preventing erosion.

Description and Technical Specifications:



- Material: High-density polyethylene (HDPE)
- Cell Height: 3 inches
- Structure: Honeycomb-like cells that interlock to form a stable matrix
- Key Properties: High tensile strength, resistance to environmental degradation, flexibility

# • Benefits and Applications:

- Provides superior load distribution and soil confinement
- Reduces soil erosion and maintains structural integrity
- Suitable for various applications, including residential driveways, access roads, and slopes

#### **Selection Rationale**

BaseCore HD 3" geocell was chosen for this residential driveway project due to its ability to address the specific challenges of the site:

- 1. **Enhanced Stability:** The geocell's structure provided effective soil stabilization, preventing washouts and mud accumulation.
- 2. **Durability and Low Maintenance:** The high-density polyethylene material ensured long-lasting performance with minimal maintenance requirements.
- 3. **Cost-Effectiveness:** The geocell solution was economical, both in terms of initial installation costs and long-term upkeep.

# V. Project Implementation

## **Design and Planning**

The design and planning phase involved assessing the site conditions and developing a detailed plan for the geocell installation:


- 1. **Site Assessment:** A thorough site assessment was conducted to understand the soil conditions, slopes, and drainage patterns.
- 2. **Driveway Design:** The driveway was designed to incorporate BaseCore HD 3" geocell, ensuring optimal soil stabilization and load distribution.

## **Installation Process**

The installation of BaseCore HD 3" geocell was carried out by the homeowner, who rented a local skid steer and roller to complete the project.

## 1. Step-by-Step Installation Procedure:

• **Site Preparation:** The existing driveway surface was cleared of debris, and the topsoil was graded to create a level base.



- Geocell Deployment: BaseCore HD 3" geocells were laid out over the prepared surface, expanded to their full dimensions, and secured in place.
- Filling and Compaction: The geocells were filled with locally sourced aggregate material, and compacted using a skid steer and a 1-ton roller to ensure a stable and robust driveway surface.
- Surface Finishing: A final layer of aggregate material was applied and compacted, providing a smooth and durable driveway surface.

## 2. Equipment and Materials Used:

- Skid steer for site preparation and material handling
- 1-ton roller for compaction
- High-quality aggregate material for filling and surface finishing

## 3. Timeline and Milestones:

- The installation process was divided into key phases, each with specific milestones and completion dates.
- Regular progress reviews ensured that the project stayed on schedule and any issues were promptly addressed.

## VI. Results and Outcomes

#### **Performance Metrics**

The performance of the BaseCore HD 3" geocell solution was evaluated based on several key metrics:

## 1. Stability and Load-Bearing Capacity Improvements:

 Post-installation assessments showed significant improvements in soil stability and load-bearing capacity, ensuring the driveway could withstand heavy rains and vehicle traffic.

## 2. Environmental Impact Assessment:

 The use of BaseCore HD 3" geocell minimized soil erosion and maintained the structural integrity of the driveway, fulfilling the project's environmental objectives.



# **Comparative Analysis**

To gauge the effectiveness of BaseCore HD 3" geocell, a comparative analysis was conducted:

## 1. Pre-Installation vs. Post-Installation Conditions:

- Before installation, the driveway was prone to washouts and mud accumulation, making it difficult to maintain and navigate.
- After installation, the driveway exhibited enhanced stability and durability, with the geocell system effectively distributing loads and preventing erosion.



## 2. Comparison with Traditional Methods:

- Traditional construction methods would have required extensive soil replacement and deep foundations, resulting in higher costs and greater environmental impact.
- The BaseCore HD 3" geocell solution proved to be more cost-effective, quicker to install, and environmentally friendly, highlighting its advantages over conventional approaches.

# **Long-Term Sustainability**

The long-term sustainability of the driveway was a critical measure of the project's success:

# 1. Maintenance Requirements and Longevity:

- The geocell system required minimal maintenance, reducing long-term costs and resource requirements.
- Projections indicated that the driveway would maintain its structural integrity and performance for many years, providing a durable and reliable infrastructure solution.

## 2. Observations Over a Specified Period:

- Regular monitoring and inspections over a specified period confirmed the ongoing effectiveness of the BaseCore HD 3" geocell system.
- Data collected from these observations demonstrated the system's ability to withstand environmental challenges and vehicle loads without significant degradation.

# VII. Environmental and Economic Impact

## **Environmental Benefits**

The use of BaseCore HD 3" geocell in the residential driveway project yielded several significant environmental benefits:

## 1. Reduced Soil Erosion and Habitat Disruption:


- The geocell system effectively confined and stabilized the soil, preventing erosion that could damage the surrounding environment.
- By minimizing soil movement, the project protected the local ecosystem and vegetation.

## 2. Preservation of Natural Landscape:

- The geocell installation process was designed to have a minimal footprint, reducing the overall impact on the natural landscape.
- The use of locally sourced aggregate material further contributed to the project's environmental sustainability.

## **Economic Analysis**

The economic impact of the project was analyzed to assess cost-effectiveness and return on investment:



## 1. Cost Savings in Construction and Maintenance:

- The use of BaseCore HD 3" geocell resulted in significant cost savings compared to traditional construction methods that would have required extensive soil replacement and deep foundations.
- The geocell system's durability and minimal maintenance requirements further contributed to long-term cost savings.

# 2. Return on Investment (ROI) Analysis:

- An ROI analysis demonstrated that the initial investment in BaseCore HD 3" geocell was quickly offset by the reduced construction and maintenance costs.
- The enhanced stability and longevity of the driveway ensured a high return on investment, providing economic benefits to the homeowner.

## VIII. Stakeholder Feedback

## **Testimonials from Homeowner**

Feedback from the homeowner highlighted the effectiveness and advantages of using BaseCore HD 3" geocell:

## 1. Insights from the Homeowner:

- The homeowner praised the geocell system for its ease of installation and significant improvements in soil stability and load-bearing capacity.
- The minimal maintenance requirements and long-term durability of the driveway were also highly appreciated.

## **Community and Regulatory Feedback**

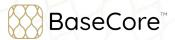
The response from the local community and regulatory bodies was overwhelmingly positive:

## 1. Local Community Response and Approval:

- Community members expressed satisfaction with the improved driveway, noting enhanced safety and accessibility.
- The project's commitment to environmental preservation garnered widespread support and approval from neighbors and local organizations.

## 2. Compliance with Local Regulations:

 The project adhered to all local regulations and standards, demonstrating a responsible and sustainable approach to residential construction. Unlike concrete or asphalt, the BaseCore system did not require any local permitting.



## IX. Lessons Learned and Best Practices

## **Key Takeaways**

The residential driveway project provided several valuable insights and lessons learned:

#### 1. Success Factors and Critical Decisions:

- The decision to use BaseCore HD 3" geocell was pivotal in overcoming the challenges posed by the mountainous environment. The geocell's ability to stabilize soil and distribute loads effectively was crucial to the project's success.
- The inclusion of a Geotextile non-woven 6oz fabric layer enhanced the overall stability of the driveway, demonstrating the importance of using complementary materials for added strength and protection.

# 2. Challenges Faced and How They Were Overcome:

- Initial site conditions, such as steep slopes and loose soils, were addressed through thorough site assessments and the strategic use of geocell and geotextile technologies.
- Renting the appropriate equipment and carefully following the installation procedure ensured the project was completed efficiently and effectively.

# **Recommendations for Future Projects**


Based on the experience gained from this project, several best practices can be recommended for similar residential initiatives:

## 1. Guidelines for Similar Projects in Challenging Terrain:

- Conduct comprehensive site assessments to understand the unique environmental and structural challenges of the project area.
- Choose geotechnical solutions, like BaseCore HD 3" geocell, that offer both stability and environmental compatibility.
- Incorporate complementary materials, such as geotextile fabrics, to enhance the overall effectiveness and durability of the construction.

## 2. Homeowner Involvement and Education:

- Educate homeowners on the benefits and proper installation of geocell systems to ensure they can manage small-scale projects effectively.
- Provide clear, step-by-step installation guidelines and support to facilitate successful DIY installations.



## X. Conclusion

## **Summary of Achievements**

The residential driveway project successfully achieved its primary objectives of preventing washouts and mud, enhancing durability, and providing a cost-effective solution. The strategic use of BaseCore HD 3" geocell played a crucial role in overcoming the challenges posed by the mountainous terrain.

- **Driveway Stability and Durability:** The geocell system provided exceptional soil stabilization and load distribution, ensuring a stable and long-lasting driveway.
- **Environmental Preservation:** The project demonstrated a strong commitment to environmental conservation, minimizing disruption to the natural landscape and protecting local vegetation.
- Cost-Effectiveness and Efficiency: The innovative approach resulted in significant cost savings in both construction and long-term maintenance, providing a high return on investment.

## **Future Outlook**

The success of this project highlights the potential for using BaseCore HD 3" geocell in similar residential applications, particularly in challenging environments. The lessons learned and best practices established here can serve as a model for future projects, promoting sustainable and resilient infrastructure development.

# XI. Appendices

#### **Technical Data Sheets**

- BaseCore HD 3" Geocell Specifications:
  - Material: High-density polyethylene (HDPE)
  - o Cell dimensions, tensile strength, and environmental resistance properties

For inquiries, contact BaseCore at 888-511-1553